Want to scare your friends?

All you need is a pair of scissors, coloured paper and some imagination to create your spooky scenes!

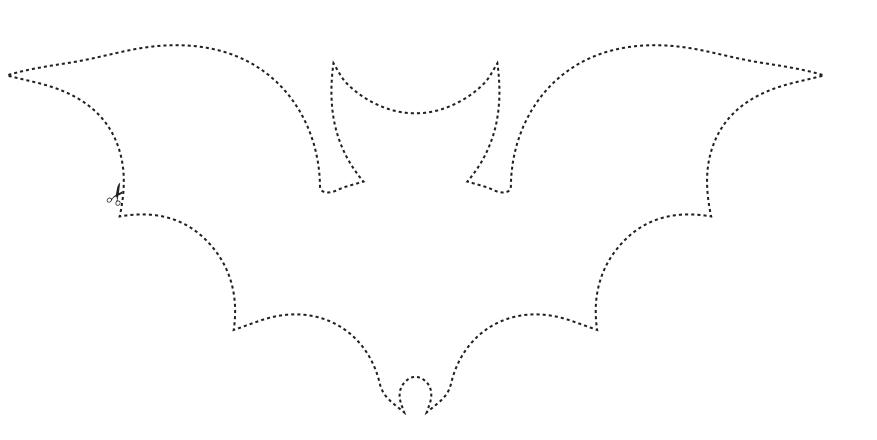
- 1. Decide what shapes and creepy critters will be in your scene
- 2. Cut out the shapes and place them on the ground. Stencils can be found at coles.com.au/ halloween
- Lie on a solid coloured surface like a rug, and ask a parent to take a photo of you with your spooky scene!

For Halloween recipes and tips please visit

coles.com.au/halloween







Want to scare your friends?

All you need is a pair of scissors, coloured paper and some imagination to create your spooky scenes!


- 1. Decide what shapes and creepy critters will be in your scene
- 2. Cut out the shapes and place them on the ground. Stencils can be found at coles.com.au/ halloween
- Lie on a solid coloured surface like a rug, and ask a parent to take a photo of you with your spooky scene!

For Halloween recipes and tips please visit

coles.com.au/halloween







Want to scare your friends?


All you need is a pair of scissors, coloured paper and some imagination to create your spooky scenes!

- 1. Decide what shapes and creepy critters will be in your scene
- 2. Cut out the shapes and place them on the ground. Stencils can be found at coles.com.au/ halloween
- Lie on a solid coloured surface like a rug, and ask a parent to take a photo of you with your spooky scene!

For Halloween recipes and tips please visit

coles.com.au/halloween





Want to scare your friends?

All you need is a pair of scissors, coloured paper and some imagination to create your spooky scenes!

- 1. Decide what shapes and creepy critters will be in your scene
- 2. Cut out the shapes and place them on the ground. Stencils can be found at coles.com.au/ halloween
- Lie on a solid coloured surface like a rug, and ask a parent to take a photo of you with your spooky scene!

For Halloween recipes and tips please visit

coles.com.au/halloween





